

#### **Investor Relations**

#### **1H 2021 Performance**

Last Update : 04 August 2021

#### Fact Sheet about PT Selamat Sempurna Tbk

- □ PT Selamat Sempurna Tbk is the flagship of ADR Group (Automotive Division)
- □ The Largest Filter Manufacturer in the region
- □ The Most Comprehensive range of products
- Serve more filtration and radiator products than any other auto component company
- Exported to more than **120** countries worldwide
- Trademark Registration in more than **100** countries worldwide
- Over 90% of our revenue is recurring aftermarket revenue
- □ Strong Balance Sheet and Cash Flow



#### **Production Plant - Indonesia**



**Kapuk Plant (Radiator Facilities)** 



**Tangerang Plant (Filter Other Products & Subsidiaries)** 



Filters : 96 millions pieces per year



Radiators: 1.95 millions pieces per year

#### **Product Range**

- With more than 8,000 part numbers available for automotive and heavy duty applications, we serve wide range of products than any other auto component company.
- With additional <u>+</u> 500 part numbers every year.





#### **Brand Names**

Our Product brand names are well recognized in the after market as well as OEM & OES, both locally and internationally. Some of our brand names are:













## List of OEM/OES

- ATLAS COPCO
- BEIBEN
- BELL
- CARRIER
- CASE NEW HOLLAND
- CHEVROLET
- CLARK
- DAIHATSU
- DOOSAN
- FOTON
- FUSO

- HINO
- HITACHI
- HONDA
- HYSTER
- HYUNDAI
- IHI
- ISEKI
- ISUZU
- KIA
- KOBELCO
- KOHLER

- KUBOTA
- LIEBHERR
- LINDE
- MAN
- MANITOU
- MAZDA
- MITSUBISHI
- NISSAN
- SUMITOMO
- SUZUKI
- TAKEUCHI

- TCM
- TEREX
- TOYOTA
- UD TRUCKS
- VOLVO
- YALE
- YANMAR
- etc



#### **Technical Assistance**

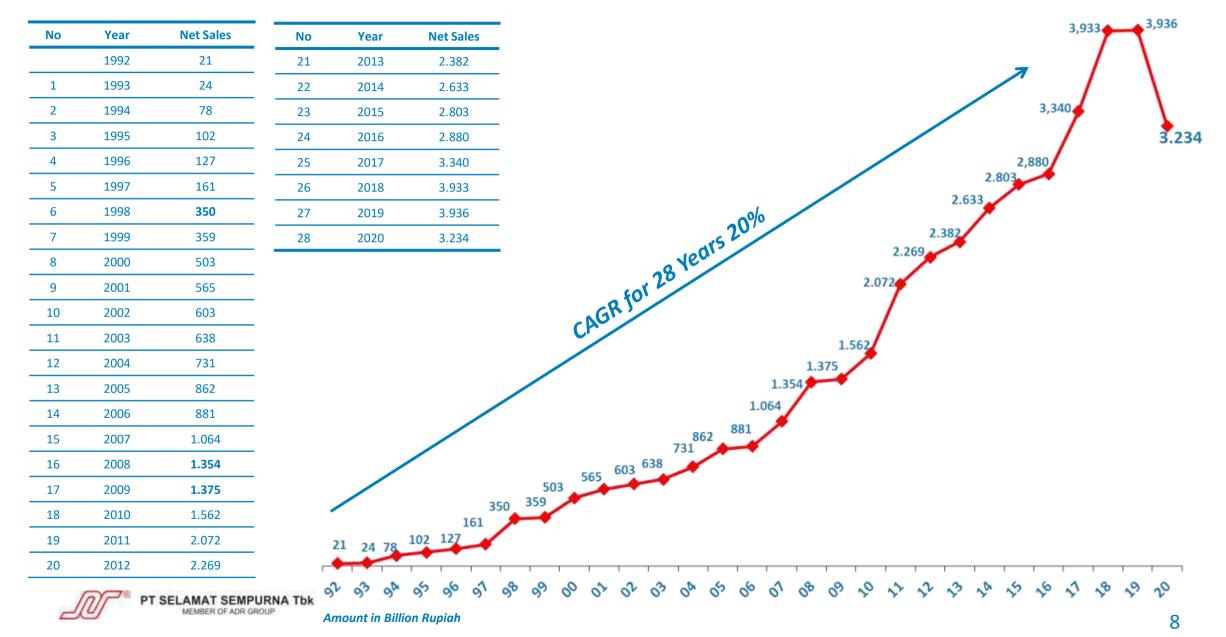
#### **Filters**

- 1984: Donaldson Company Inc., USA (PT Panata Jaya Mandiri)
- 1985: Mahle Japan Limited, Japan. (formerly Tsuchiya Manufacturing Co. Ltd., Japan)
- 1988: Tokyo Roki Co., Ltd., Japan (PT Selamat Sempurna Tbk)

#### **Radiators & Others**

- **1979:** Tokyo Radiators Mfg. Co. Ltd., Japan (Radiator PT Selamat Sempurna Tbk)
- **1982:** Usui Kokusai Sangyo Kaisha Ltd., Japan (Brake Pipes PT Selamat Sempurna Tbk.)
- **1989:** ShinMaywa Industrial Co. Ltd., Japan. (PT Hydraxle Perkasa)
- 2013: Sueyoshi Kogyo Co. Ltd., Japan. (Fuel Tank and Hydraulic Tank for Construction Machinery – PT Selamat Sempurna Tbk)

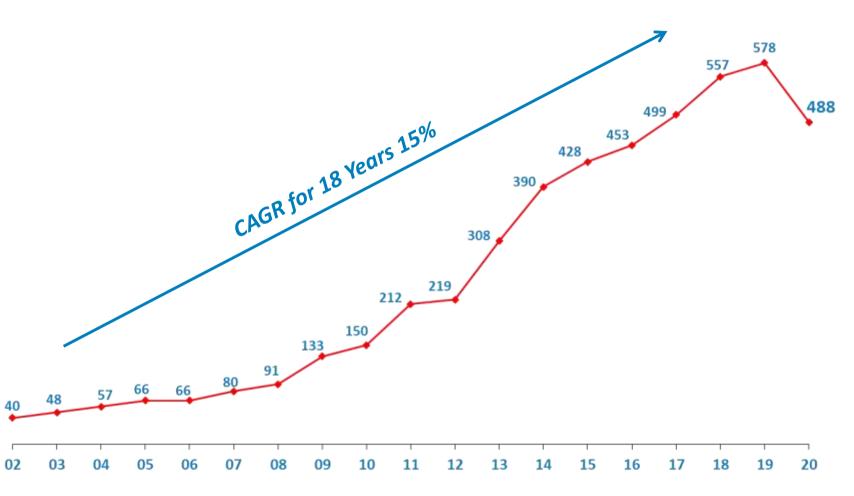
### 28 Years of CAGR Sales



#### 18 Years of CAGR Net Income\*

No	Year	Net Income*
	2002	40
1	2003	48
2	2004	57
3	2005	66
4	2006	66
5	2007	80
6	2008	91
7	2009	133
8	2010	150
9	2011	212
10	2012	219
11	2013	308
12	2014	390
13	2015	428
14	2016	453
15	2017	499
16	2018	557
17	2019	578
18	2020	488

PT SELAMAT SEMPURNA Tbk MEMBER OF ADR GROUP



Amount in Billion Rupiah

\*) Net income is profit for the year attributable to owners of the parent entity.

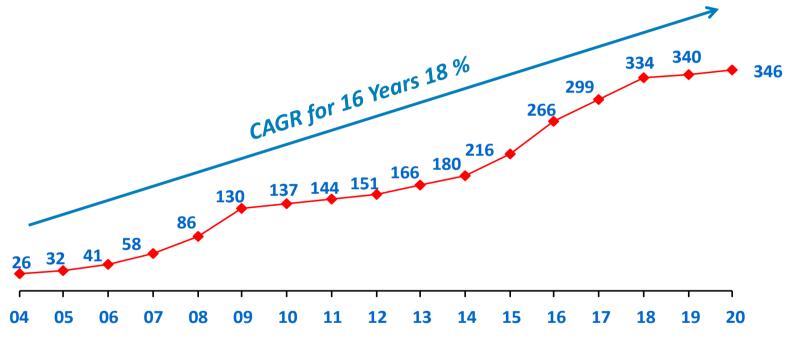
No	Book Year	Total Dividend (In Bio IDR)	Net Income (In Bio IDR)	Payout Ratio
	2004	25,97	57	45%
1	2005	32,47	66	49%
2	2006	41,08	66	62%
3	2007	57,59	80	72%
4	2008	86,38	91	94%
5	2009	129,57	133	98%
6	2010	136,77	150	91%
7	2011	143,97	212	71%
8	2012	151,27	219	65%
9	2013	165,56	308	54%
10	2014	179,96	390	46%
11	2015	215,95	428	50%
12	2016	266,34	453	59%
13	2017	299,45	499	60%
14	2018	334,00	557	60%
15	2019	340,00	578	59%
16	2020	346,00	488	71%
	2021	172,74 <sup>*)</sup>	314	55%

#### 16 Years Consecutive Dividend Payment Growth

**DIVIDEND POLICY,** Dividend percentage of net income are:

- Net income up to Rp 10 billion : 35%;
- Net income above Rp 10 billion Rp 30 billion : 40% ;
- Net income above Rp 30 billion : 45%.

- Paid quarterly dividend since 2016
- Increased annually for 16 years



#### Dividend Distribution within year 2021 :

Final Dividend For 2020 Financial Year: IDR 115 Bio on July 15, 2021

\*) 1<sup>st</sup> Interim Dividend For 2021 Financial Year : IDR 58 Bio on June 24, 2021

\*) 2<sup>nd</sup> Interim Dividend For 2021 Financial Year : IDR 115 Bio on August 25, 2021



**Summary Performance 1H 2021** 



\* attributable to owners of the parent entity



11

### **Comparative Financial Highlights**

<b>Financial Highlights</b>	6 N	/lonths End	ed	Compare Q to Y		
Financial Highlights	1H 2021	1H 2020	1H 2019*	1H 2021	2020	
Net Sales	1,970	1,464	1,772	1,970	3,234	
Gross Profit	628	438	501	628	1,037	
Income from Operation	444	296	333	444	693	
Profit for the period attributable to:						
Owners of the parent entity	314	203	234	314	488	
Non-controlling interests	35	22	24	35	51	
Current Asset	2,851	2,288	1,841	2,851	2,295	
Total Asset	3,972	3,367	2,799	3,972	3,376	
Current Liabilities	804	422	384	804	398	
Total Liabilities	1,157	717	574	1,157	727	
Equity attributable to :						
Owners of the parent	2,428	2,281	1,932	2,428	2,274	
Non-controlling Interests	387	368	293	387	374	
EPS	55	35	41	55	85	



#### Amount In Billion Rupiah except Earning per Share

\*) The 1H 2019 Information for reference comparison of the Company's performance prior the COVID-19 pandemic.

#### **Financial Ratio**

Financial Datia	Co	Compare Q to Q			
Financial Ratio	1H 2021	1H 2020	1H 2019*	1H 2021	2020
Net Sales Growth	35%				
Total Asset Growth	18%			18%	
Total Equity Growth	6%			6%	
Gross Profit Margin	32%	30%	28%	32%	32%
Operating Margin	23%	20%	19%	23%	21%
Profit Margin**	16%	14%	13%	16%	15%
Return on Assets	9%	7%	9%	9%	16%
Return on Equity	12%	8%	12%	12%	20%
Total Debt / Total Assets	29%	21%	21%	29%	22%
Total Debt / Total Equity	41%	27%	26%	41%	27%
Current Ratio	354%	542%	479%	354%	576%

D

**PT SELAMAT SEMPURNA TEK** \*) The 1H 2019 Information for reference comparison of the Company's performance prior the COVID-19 pandemic. \*\*) attributable to owners of the parent entity

### Sales Perfomance 1H 2021 (6 Months Ended)

Market		Sales	Increase /(Decrease)			
IVIdI Ket	1H 2021	%	1H 2020	%	IDR	%
Indonesia	631	32%	470	32%	161	34%
Overseas	1,339	68%	994	68%	345	35%
Total	1,970	100%	1,464	100%	506	35%

Product		Sales (	Increase /	Decrease)		
	1H 2021	%	1H 2020	%	IDR	%
Filter	1,443	73%	1,100	75%	343	31%
Radiator	222	11%	145	10%	77	53%
Body Maker	97	5%	45	3%	52	116%
Trading	592	30%	449	31%	143	32%
Others	197	10%	151	10%	46	30%
(Elimination)	(581)	(29%)	(426)	(29%)	(155)	36%
Total	1,970	100%	1,464	100%	506	35%



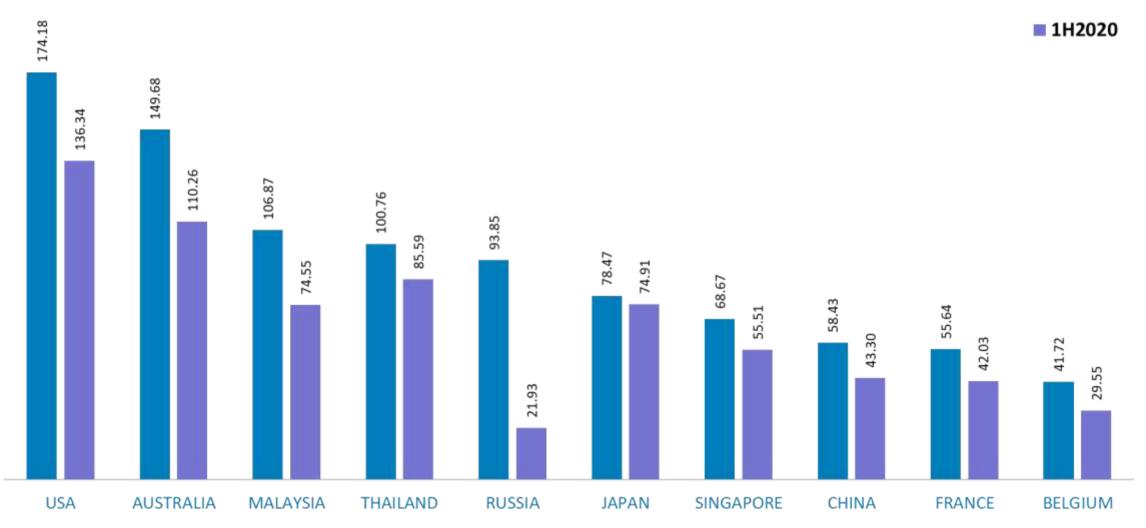
#### **Sales by Geographical**

Geographical	1H 2021		1H 2		
	IDR	%	IDR	%	Inc / (Dec)
Indonesia	631	32%	470	32%	34%
Overseas					
Asia	554	28%	443	30%	25%
America	291	15%	221	15%	32%
Europe	287	14%	173	12%	66%
Australia	174	9%	127	9%	37%
Africa	33	2%	30	2%	10%
Total	1970	100%	1,464	100%	35%



## **Top 10 Export Destinations by Countries**

#### (sort by sales 1H 2021 – in Bio IDR)

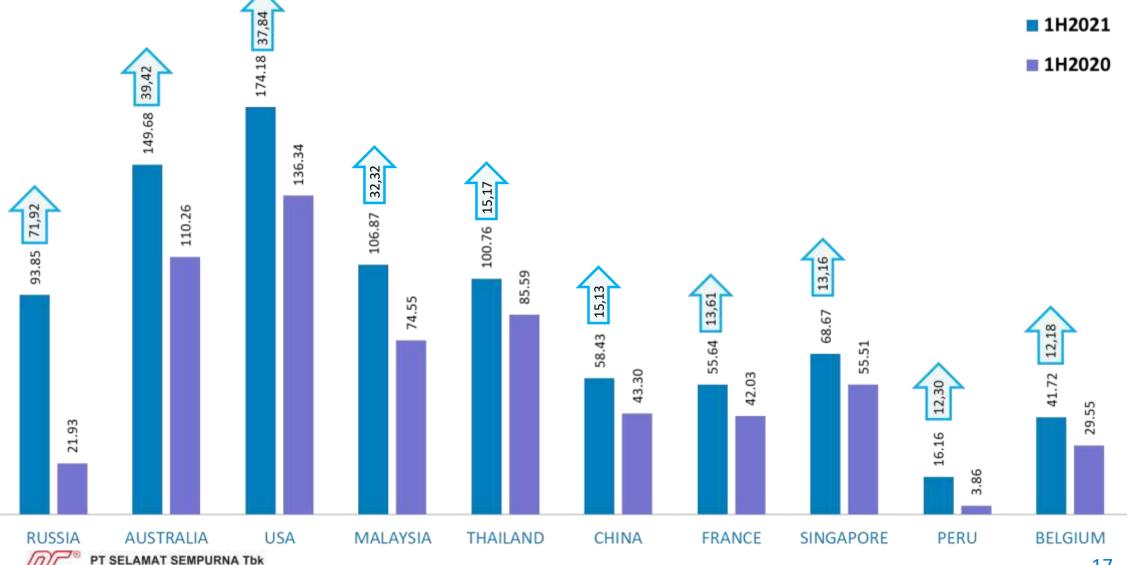




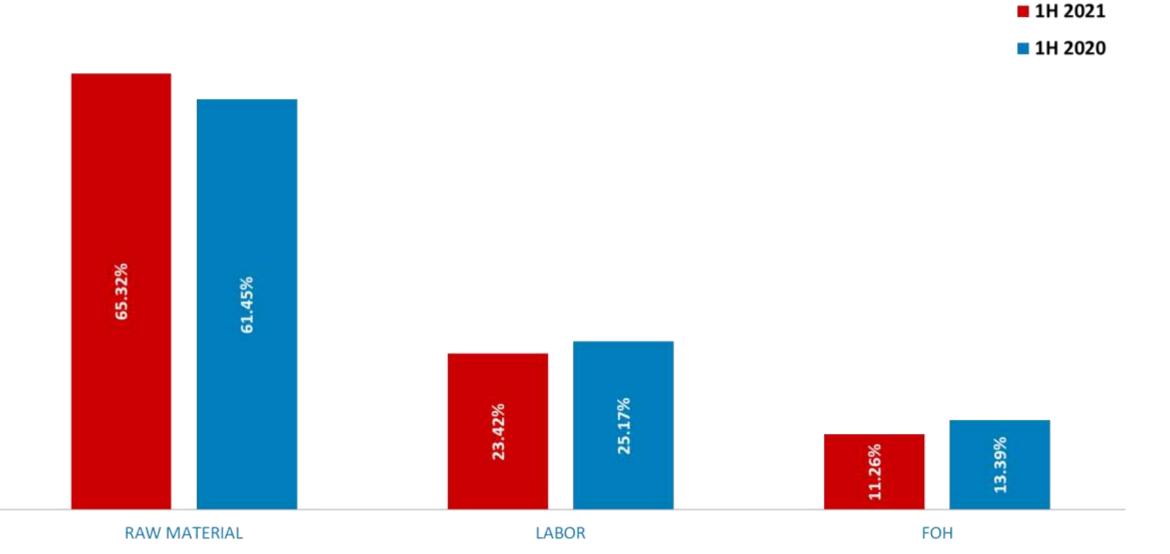
1H2021

## **Top 10 Export Destinations by Countries**

(sort by increment of sales 1H 2021 – in Bio IDR)

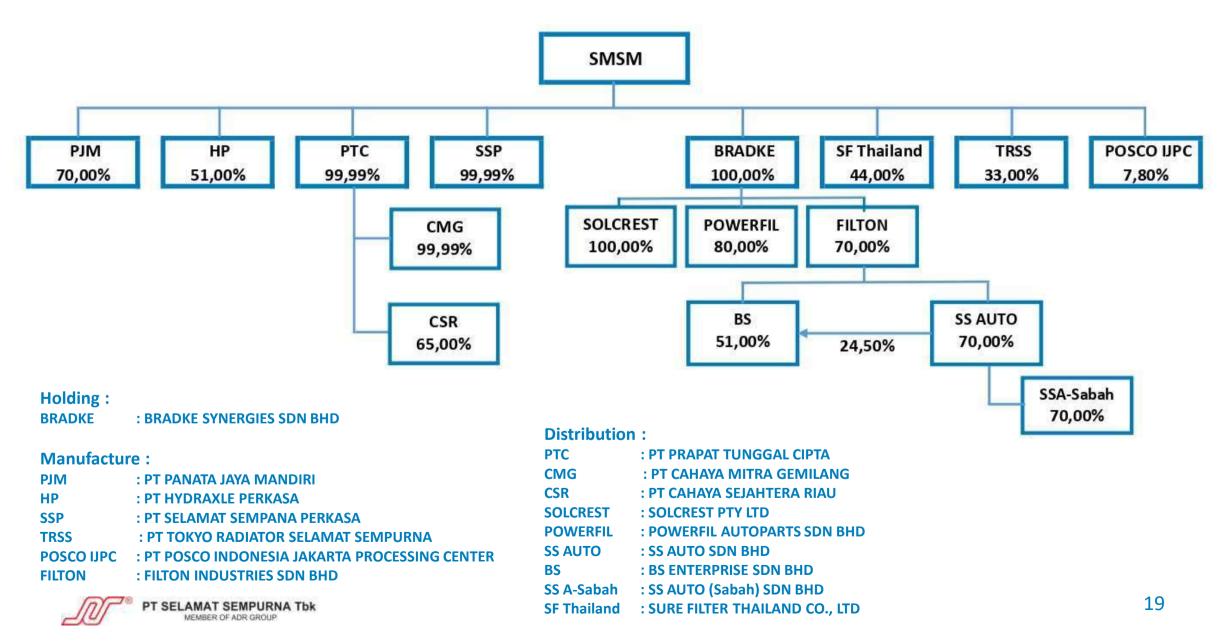


## **Manufacturing Cost Compositions**



PT SELAMAT SEMPURNA Tok

#### Structure of Company with the Subsidiaries and Associates



### **PIMP** PT Panata Jaya Mandiri – PJM (Subsidiary Company)

A= Audited

- SMSM owns a 70% stake in PJM
- □ Joint venture with Donaldson Company Inc., USA

<b>Financial Highlights</b>	6 Montl	6 Months Ended		Compare Q to Y	
	1H 2021 (U)	1H 2020 (U)	Inc/(Decr) %	1H 2021 (U)	2020 (A)
Net Sales	442	366	21%	442	757
Gross Profit	90	97	(7%)	90	198
Operating Profit	76	82	(7%)	76	158
Profit for The Period	60	63	(4%)	60	122
Total Current Assets	564	460	22%	564	481
Total Assets	694	590	18%	694	612
Total Current Liabilities	166	70	136%	166	90
Total Liabilities	225	118	91%	225	152
Total Equity	469	472	(1%)	469	460





## PT Hydraxle Perkasa – HP (Subsidiary Company)

- □ SMSM owns a 51% stake in HP
- □ Manufacture dump hoist and body maker of dump truck, trailer, mixer, and tank

<b>Financial Highlights</b>	6 Montl	6 Months Ended		Compare	Compare Q to Y	
	1H 2021 (U)	1H 2020 (U)	%	1H 2021 (U)	2020 (A)	
Net Sales	117	65	80%	117	120	
Gross Profit	16	(1)	2,197%	16	5	
Operating Profit	10	(7)	242%	10	(4)	
Profit for The Period	8	(8)	197%	8	(3)	
Total Current Assets	200	140	43%	200	146	
Total Assets	284	224	27%	284	235	
Total Current Liabilities	53	6	731%	53	10	
Total Liabilities	75	29	161%	75	34	
Total Equity	209	195	7%	209	201	

U= Unaudited Amount in Billion Rupiah

A= Audited



# **T** PT Prapat Tunggal Cipta– PTC (Subsidiary Company)

**U= Unaudited** 

A= Audited

- SMSM owns a 99.99% stake in PTC
- Sole distributor that specializes on the trading of the Company products in Indonesia aftermarket sectors

<b>Financial Highlights</b>	6 Month	6 Months Ended		Compare	Q to Y
	1H 2021 (U)	1H 2020 (U)	%	1H 2021 (U)	2020 (A)
Net Sales	294	229	29%	294	496
Gross Profit	70	49	44%	70	102
Operating Profit	38	27	43%	38	57
Profit for The Period*	30	20	47%	30	42
Total Current Assets	320	251	27%	320	291
Total Assets	357	286	25%	357	330
Total Current Liabilities	87	49	78%	87	73
Total Liabilities	114	72	60%	114	102
Total Equity	242	214	13%	242	228



\*) attributable to owners of the parent entity

Amount in Billion Rupiah

# PT Selamat Sempana Perkasa – SSP (Subsidiary Company)

- SMSM owns a 99.99% stake in SSP
- □ manufacturers rubber O-rings, polyurethanes, and plastisol adhesives for automotive industries

<b>Financial Highlights</b>	6 Montl	6 Months Ended		Compare	Compare Q to Y	
	1H 2021 (U)	1H 2020 (U)	%	1H 2021 (U)	2020 (A)	
Net Sales	121	85	42%	121	176	
Gross Profit	20	13	53%	20	28	
Operating Profit	15	9	65%	15	20	
Profit for The Period	12	7	67%	12	16	
Total Current Assets	97	75	30%	97	83	
Total Assets	138	111	24%	138	124	
Total Current Liabilities	38	20	97%	38	27	
Total Liabilities	55	35	56%	55	46	
Total Equity	83	76	10%	83	78	





### Bradke Synergies Sdn Bhd – BRADKE (Subsidiary Company)

A= Audited

- SMSM owns a 100% stake in Bradke
- Bradke is the Holding Company which had subsidiaries of which are (i) Manufacturing of filters product & the Company's Supplier for machinery (Filton Industries Sdn Bhd), the Company's sole distributor of filter products in Malaysia & Australia (Powerfil Auto Parts Sdn Bhd, SS Auto Sdn Bhd, Solcrest Pte Ltd)

<b>Financial Highlights</b>	6 Months Ended		Inc/(Decr)	Compare Q to Y	
	1H 2021 (U)	1H 2020 (U)	%	1H 2021 (U)	2020 (A)
Net Sales	75	56	34%	75	130
Gross Profit	28	20	39%	28	44
Operating Profit	10	4	157%	10	13
Profit for The Period	7	3	184%	7	9
Total Current Assets	94	72	29%	94	76
Total Assets	156	131	18%	156	136
Total Current Liabilities	34	22	52%	34	25
Total Liabilities	48	35	39%	48	35
Total Equity	107	96	11%	107	100



U= Unaudited Amount in Million Ringgit Malaysia

## Sure Filter (Thailand) Co., Ltd. – SF THAILAND (Associate Company)

SMSM owns a 44% stake in SF Thailand [acquire on June 29, 2018]

A= Audited

□ SF Thailand is the Company's sole distributor of filter and radiator products in Thailand

<b>Financial Highlights</b>	6 Months Ended		Inc/(Decr)	Compare Q to Y	
	1H 2021 (U)	1H 2020 (U)	%	1H 2021 (U)	2020 (A)
Net Sales	158	133	19%	158	272
Gross Profit	53	48	9%	53	84
Operating Profit	18	19	(4%)	18	26
Profit for The Period	17	18	(7%)	17	20
Total Current Assets	169	182	(7%)	169	179
Total Assets	366	278	32%	366	282
Total Current Liabilities	72	91	(22%)	72	85
Total Liabilities	166	107	55%	166	99
Total Equity	200	171	17%	200	183



## PT Tokyo Radiator Selamat Sempurna (Associate Company)

- SMSM owns a 33% stake in TRSS
- Joint venture with Tokyo Radiator Mfg. Co. Ltd

<b>Financial Highlights</b>	6 Months Ended		Inc/(Decr)	Compare Q to Y	
	1H 2021 (U)	1H 2020 (U)	%	1H 2021 (U)	2020 (U)
Net Sales	40	32	25%	40	63
Gross Profit	8	11	(28%)	8	20
Operating Profit	0.5	6	(92%)	0.5	11
Profit for The Period	1	4	(79%)	1	9
Total Current Assets	99	94	5%	99	89
Total Assets	129	123	5%	129	122
Total Current Liabilities	20	14	48%	20	13
Total Liabilities	37	31	19%	37	31
Total Equity	92	92	(0.4%)	92	91



TRSS

U= Unaudited

Amount in Billion Rupiah

# **POSCO PT POSCO Indonesia Jakarta Processing Center (Associate Company)**

SMSM owns a 7,80% stake in POSCO IJPC

□ Joint venture with POSCO and DAEWOO International Corporation

<b>Financial Highlights</b>	6 Months Ended		Inc/(Decr)	Compare Q to Y	
	1H 2021 (U)	1H 2020 (U)	%	1H 2021 (U)	2020 (A)
Net Sales	80	45	78%	80	99
Gross Profit	4	0.1	3,523%	4	3
Operating Profit	3	(1)	344%	3	1
Profit for The Period	2	(2)	193%	2	(1)
Total Current Assets	91	65	40%	91	69
Total Assets	126	86	47%	126	98
Total Current Liabilities	82	44	87%	82	56
Total Liabilities	83	45	85%	83	57
Total Equity	43	41	6%	43	41



U= Unaudited Amount in Million USD



## Q Sakura Filter Indonesia

tokopedia official store





🍯 buka mall



## Thank You

#### Visit us at www.smsm.co.id

## Follow us at 🞯 @sakurafilter.indonesia

This presentation has been prepared by PT Selamat Sempurna Tbk independently and is circulated for the purpose of general information only. It is not intended for the specific person who may receive this presentation The information in this presentation has been obtained from sources which we deem reliable. No warranty (expressed or implied) is made as to the accuracy or completeness of the information. All opinions and estimations included in this presentation constitute our judgment as of this date and are subject to change without prior notice. We disclaim any responsibility or liability whatsoever arising which may be brought or suffered by any person as a result of acting in reliance upon the whole or any part of the contents of this report and neither PT Selamat Sempurna Tbk and/or its affiliated companies and/or their respective employees and/or agents accepts liability for any errors, omissions, negligent or otherwise, in

this report and any inaccuracy herein or omission here from which might otherwise arise

#### Cautionary note on forward-looking statements:

This presentation may contain statements regarding the business of PT Selamat Sempurna Tbk and its subsidiaries that are of a forward-looking nature and are therefore based on management's assumptions about future developments. Forward-looking statements involve certain risks and uncertainties because they relate to future events. Actual results may vary materially from those targeted, expected or projected due to several factors. Potential risks and uncertainties includes such factors as general economic conditions, foreign exchange fluctuations, interest rate changes, commodity price fluctuations and regulatory developments. The reader and/or listener is cautioned to not unduly rely on these forward-looking statements. We do not undertake any duty to publish any update or revision of any forward-looking statements.

